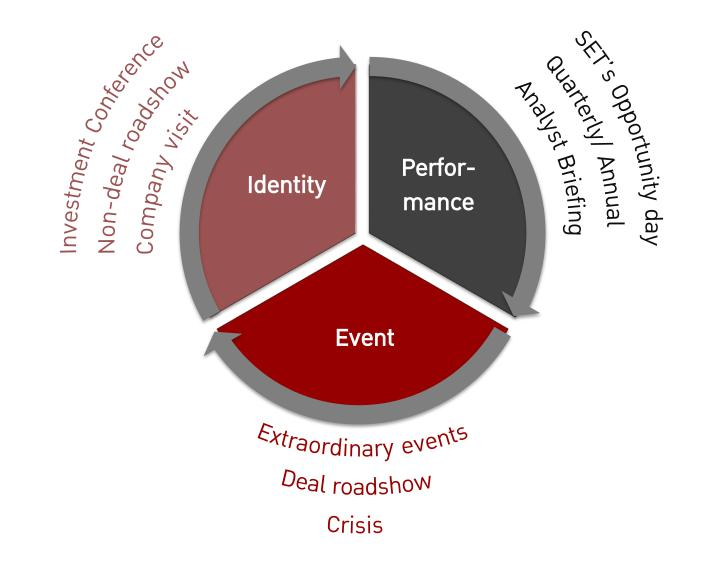
# How to develop an effective presentation

# Agenda

- How to structure your presentation?
- How to use the right types of slide and visual aids?

+ Analyst presentation slides

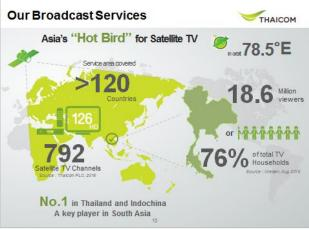


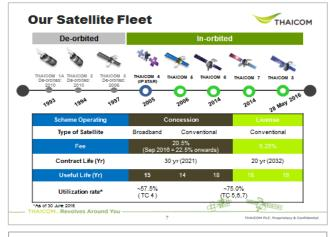
# Identity


- Industry overview
- Company overview
- Corporate strategies
- Core products
- Market-based operations
- Customers

- Competitive advantages / strengths
- Credit ratings
- Recognitions









#### Performance

- Key achievements
- Market updates
- Operational performance highlights
- Financial performance highlights





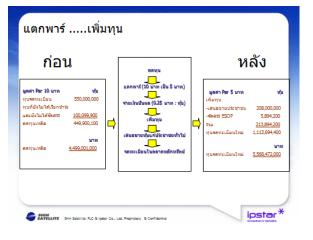
- Analysis of the results
- CAPEX plans
- Maintenance schedules
- Outlook






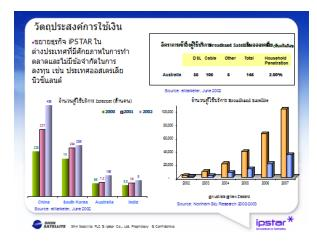
#### Event

- Executive Summary
- Rational of the transaction
- Impact
- Timeline

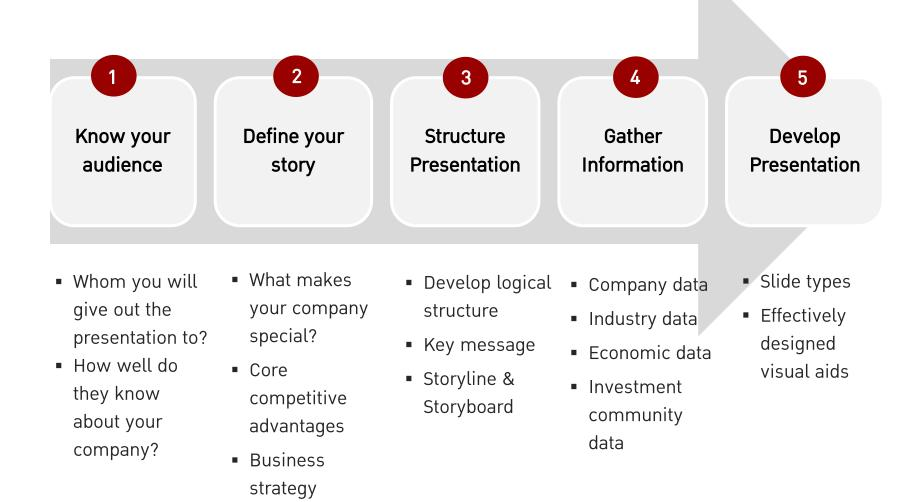


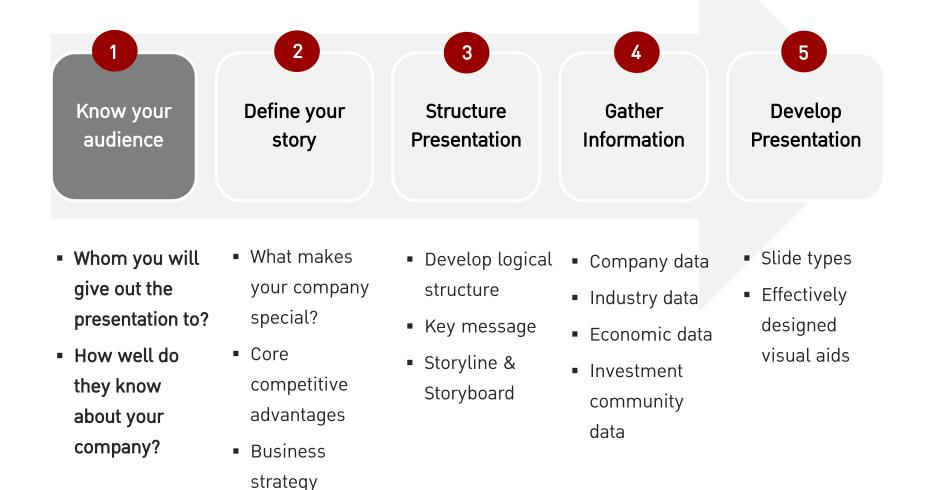


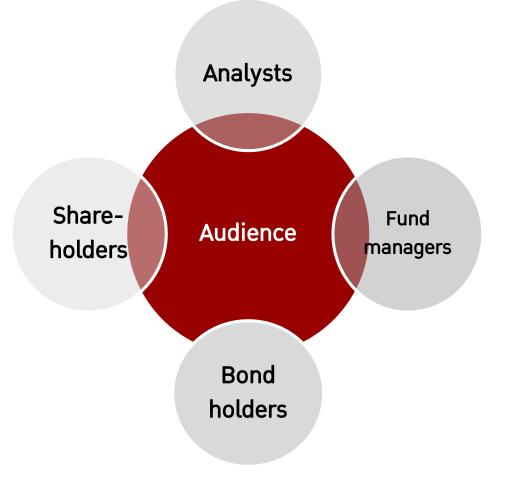
- What happened?
- Impact
- Solution/ What's next?











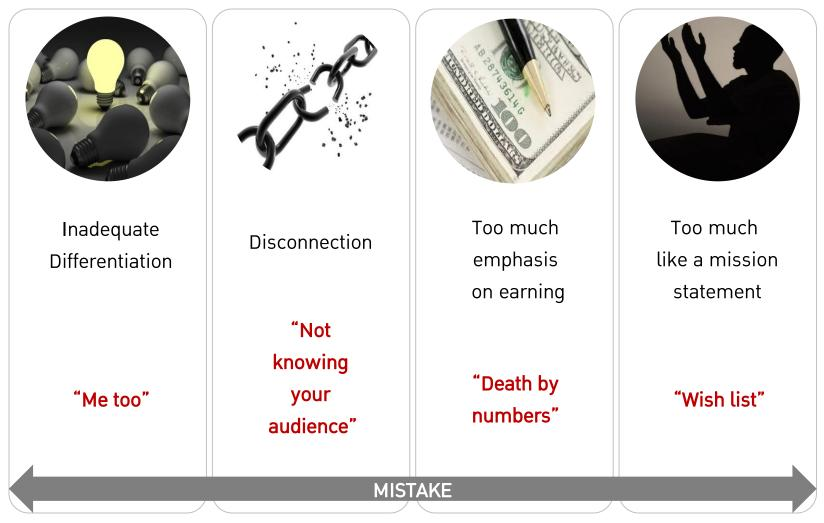
- New
- Beginner
- Experienced
- Experts



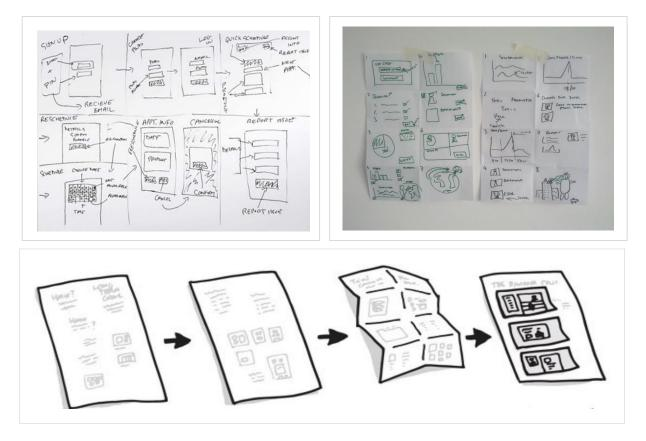
#### Samples of investment story

- Industry overview
- Number of players in the market: where are you?
- Key competitors: global, regional, domestic
- Business opportunities: Where When Why How?
- Company strategies for growth: organic, new product, innovation
- Management competence/credibility
- Sustained financial performance
- Corporate partnership
- Social responsibility

#### Common investment story **MISTAKE**







" A Storyboard helps you organize your ideas and visualize your final product and lets you lay out the logic of your presentation in the most effective sequence."



Ο

Com	pany	Data
-----	------	------

#### **Industry Data**

- **Financial data** Ο Financial statements (Finance & Account departments)
- Non-financial data  $\cap$

Company database and statistics (Other related business units

- Competitors 0
- Suppliers 0

#### Context $\cap$

Company Strategy, Vision, Mission (Management)

- Industry-specific publications Market Research
- Industry studies 0 Market Research

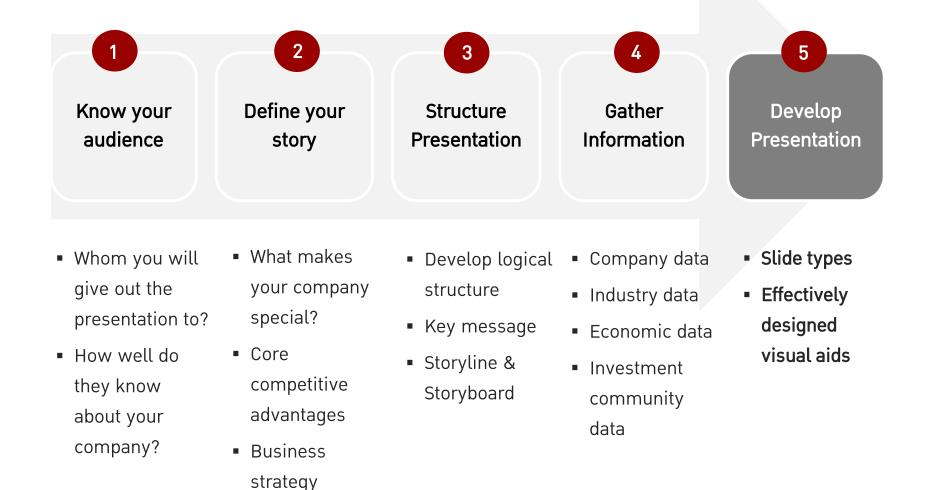
Bank of Thailand  $\cap$ Financial sector data. interest rates. exchange rates

**Economic Data** 

- Ministry of Finance Ο Government income. budget, public investment projects, GDP growth
- National Statistical Ο Office Employment, population
- National Economic &  $\cap$ Social Development Board (NESDB) Retail sales, direct investment

Sell and Buy-Side Ο Analysts Reports, In-house analysis


IC Data



#### Three basic content slides to help develop "supporting story"

#### **Text Exhibits**

- Convey specific facts or ideas
- Eliminate errors in interpretation of the information presented
- Summarize information on previous or subsequent slides
- Organize large amounts of information



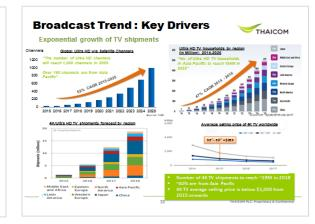
#### Diagrams

- Convey cause / effect, sequential relationships between observations
- Organize information
- Explain conceptual ideas

# <section-header>

#### Graphs

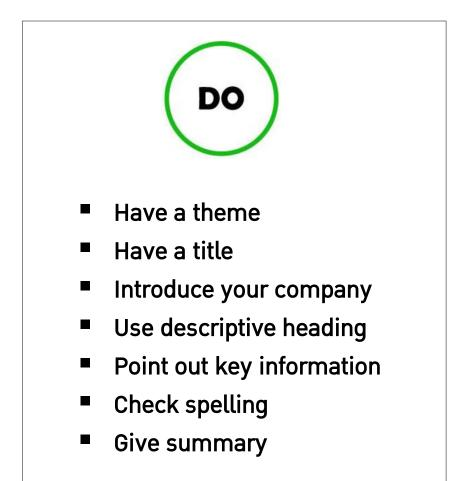
- Summarize numerical data
- Draw attention to specific facts
- Explain trends in underlying data



75% of what we know comes to us

"VISUALLY"

#### Presentation Dos and Don'ts





- Avoid long sentences
- Avoid colorful backgrounds
- Avoid complex tables
- Avoid unnecessary jargon
- Avoid complexity
- Avoid too many animations
- Avoid too many slides

#### Presentation Dos and Don'ts

Color

- Use your corporate colors or colors that match your corporate images
- Be consistent throughout the presentation



 Use professional fonts such as Calibri, Arial, Cordia New

Fonts

 Use one font throughout the presentation

#### Charts and graphs

- Make charts and graphs
  clear to understand
- Add context or key notes to graphs

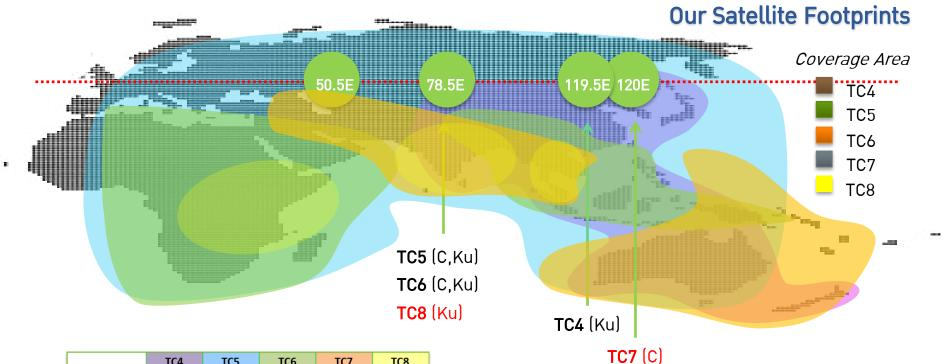




#### Samples of Dos and Don'ts



#### Samples of Dos and Don'ts



THAICOM	TC4		TC5		TC6		TC7		TC8	
	119.5°E		78.5°E		78.5°E		120°E		78.5°E	
	С	Ku	С	Ku	С	Ku	с	Ku	С	Ku
Indochina	-	~	~	~	~	~	~	-	-	~
SEA	-	~	~	-	1	-	-	-	-	-
South Asia	-	~	~	-	-	-	~	-	-	1
North Asia	-	1	1	-	-	-	-	-	-	-
Australasia	-	~	~	-	-	-	~	-	-	-
ME, Africa	-	-	~	-	~	-	-	-	-	~
Total TPE	881		40		33		14		24	

Conventional Satellite Capacity (TPE)



Note:

1. TPE = 36 MHz transponder equivalents

- 2. Current capacity (2015) of conventional satellites is 87 TPE.
- 3. TC8 capacity of 24 TPE is included in 2016.



**"Investor Relations officer** is a unique position linking the company, management, and the investment community."

THANK YOU

metinee@bcpggroup.com